# PUCK-12



# **ANTENNAS | PUCK-12 SERIES**

# 2-IN-1 TRANSPORTATION & IOT/M2M ANTENNA

2400 - 7200 MHz; 2X2 Wi-Fi (MIMO), 7.5 dBi





2400 - 2500 MHz

5000 - 7200 MHz

Machine to



7.5 dBi

IP69K



5.0 - 7.2 GHz

-40°C to

2.5 GHz



Omni-

Fire Resistant



IoT

Chemical





2X2 MIMO





APPLICATION

AREA









2-in-1 high performance omni-directional antenna

- Dual-band Wi-Fi, 2.4 GHz and 5 GHz frequency bands
- 2X2 MIMO for improved performance
- Robust, vandal resistant and waterproof enclosure (IP69K)
- Ultra-versatile mounting options for easy installation

### **Product Overview**

Poynting's new PUCK range offers a small profile antenna which can be used in the IoT/M2M, Smart Meter, Smart Utilities, Transportation, Marine and the Agricultural/Farming markets. The PUCK-12 consists of a 2-in-1 antenna system within a single housing, featuring 2x2 MIMO Wi-Fi (Dual-band 2.4 GHz & 5 GHz). The antenna provides two separate dual-band Wi-Fi antennas offering concurrent 2.4 GHz and 5 GHz bands, capable of 802.11n and 802.11ac/ax with 2x2 MIMO. The PUCK exceeds the performance of many competitors due to the attention to design of this high-performance antenna. The radiation patterns of all radiating elements provide an excellent balance between omnidirectionality, pattern diversity and good radiation abilities at the desired elevation, which is often overlooked in such a small size antenna. Despite its small size, this antenna provides excellent performance especially at the higher frequency bands, where performance is critical for Wi-Fi throughput and connection stability.

1

## **Features**

- Small & Low-profile (Ø100mm x h 36mm)
- Careful mechanical design provides ruggedness, corrosion, water and dust resistance (IP69K)
- Fire Resistant
- **UV Stable Enclosure**
- Easy installation; multi-implementation options available:
  - Spigot Mount
  - Magnetic Mount
  - Adhesive Tape Mount
  - Bracket Mount

# **Application Areas**

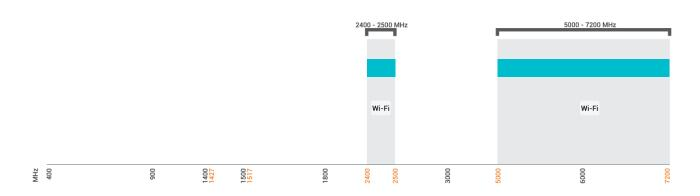
- Smart utilities: Smart power, Gas & Water Metering
- Smart Buildings: Climate control, access control, security, irrigation
- Industrial factory automation, robotic machinery and other M2M systems
- Digital Signage
- Warehouses & Logistic systems
- Transport (Busses, Utility & Public Safety)
- Mining Vehicles & Machinery communications, telemetry and automation (M2M & IoT)
- Agricultural machinery
- Marine: small boats, yachts near to coastlines or inner waters





# **Frequency Bands**

The PUCK-12 is an omni-directional antenna that works from | 2400 - 2500 MHz | and | 5000 - 7200 MHz |



Indicates the WI-FI bands on which PUCK-12 works

# **Antenna Derivatives**

Product Order Code (SKU)	PUCK-12-V1-01	PUCK-12-V1-01-W
Radome Colour	Black	White
Radome Material	PC+ABS (Halogen free)	UV Stable ASA
Ports	2	2
SISO/MIMO	MIMO	MIMO
Coax Cable Type	RTK-031	RTK-031
Coax Cable Length	2m	2m
Connector Type	SMA (M) (RP-SMA adapter included)	SMA (M) (RP-SMA adapter included)
EAN	6009880915248	6009710924679
EU Homologation Number	E1*10R06/01*9551*00	E1*10R06/01*9551*00

\*The coax cable & connector are factory mounted to the antenna



**Electrical Specifications** 

2400 - 2500 MHz Frequency Bands: 5000 - 7200 MHz

5 dBi @ 2400-2500 MHz Gain (Max) Port 1& 2: 7.5 dBi @ 5000-7200 MHz

VSWR Port 1 & 2: ≤2.5:1

Across 95% of the bands

Feed Power Handling: 10 W

Input Impedance: 50 Ohm (nominal)

Linear Vertical Polarisation:

0.91 dB/m @ 2400 MHz Coax Cable Loss: 1.65 dB/m @ 5800 MHz

DC Short: Yes

**Product Box Contents** 

A-PUCK-0012-V1-01 Antenna:

Ø20 Threaded Spigots (Up to 60mm **Mounting Bracket:** clamping thickness), Adhesive

Surface Mounting & Magnetic Mount

2x RP-SMA(M) To SMA (F) Adapters:

**Mechanical Specifications** 

**Product Dimensions** Ø99.3 mm x 36 mm

**Packaged Dimensions:** 150 mm x 150mm x 120mm

Weight: 0.376kg

Packaged Weight: 0.507kg

**Mounting Type:** Ø20 Threaded Spigot, Pole, Wall, Surface and Magnetic mount

**Environmental Specifications, Certification & Approvals** 

Wind Survival: <220 km/h

Temperature Range (Operating): -40°C to +80°C

**Environmental Conditions:** Outdoor/Indoor

Water Ingress Protection Ratio/Standard: IP69K

MIL-STD 810G/ASTM B117 Salt Spray:

**Operating Relative Humidity:** Up to 98%

Storage Humidity: 5% to 95% - non-condensing

**Storage Temperature:** -40°C to +80°C

**Enclosure Flammability Rating:** UL 94-HB

**Impact Resistance:** IK 10

**Product Safety &** Complies with CE and RoHS standards

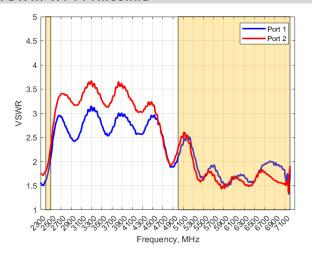
**Environmental:** 





### **Antenna Performance Plots**

# VSWR: Wi-Fi Antenna



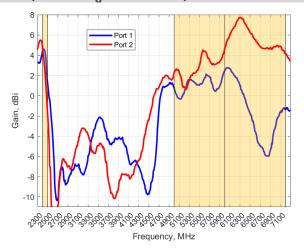
# Voltage Standing Wave Ratio (VSWR)\*

VSWR is a measure of how efficiently radio-frequency power is transmitted from a power source, through a transmission line, into a load. In an ideal system, 100% of the energy is transmitted which corresponds to a VSWR of 1:1.

The PUCK-12 delivers superior performance across all bands with a VSWR of ≤2:1 across 90% of the bands.

\*Measured with 2m low loss cable, 650 x 650 mm ground plane, and unused ports terminated with 50 $\Omega$  load.

# GAIN (Excluding Cable Loss): Wi-Fi Antenna



### Gain<sup>+</sup> in dBi

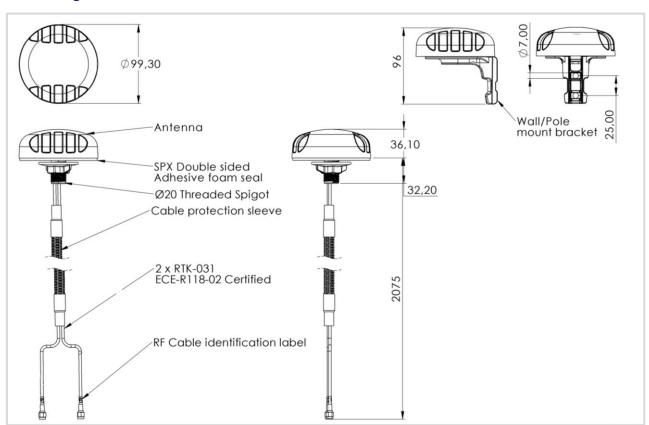
 $7.5~\mbox{dBi}$  is the peak gain across all bands from 2400 - 2500 MHz &  $5000-7200~\mbox{MHz}$ 

Gain @ 2400 – 2500 MHz: 5 dBi

Gain @ 5000 – 7200 MHz: 7.5 dBi


\*Antenna gain measured with polarisation aligned standard antenna

# **Technical Drawings**





# **Radiation Patterns**

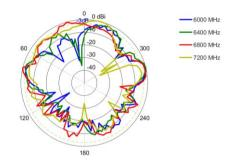




# Elevation 2: 5600 - 5800 MHz

# 0 0 dBl — 5600 MHz — 5800 MHz — 5800 MHz

# Elevation 2: 6000 - 7200 MHz





# **Mounting Options**

# Many Mounting Possibilities - included as standard

Poynting's new PUCK antenna range provides easy installation with the multiple mounting options. This includes as standard:

- Spigot Mount two different lengths included (40mm & 80mm)
- Vertical Pole mount (inner & outer mounting for smaller and larger poles)
- Horizontal Pole Mount (e.g., marine rails)
- Magnetic Mount
- Surface Mount (Double Sided Tape)
- Wall Mount



# **Spigot Mount**

Removable 40mm & 80mm threaded spigot (included)



# **Vertical Pole Mount**

Pole/Wall Mounting bracket (included)



# **Magnetic Mount**

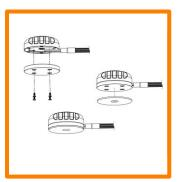
Magnetic Base (included)

For temporary and low mobility installations.



# **Horizontal Pole Mount**

Pole/Wall Mounting bracket (included)



# **Surface Mount**

Adhesive Surface Mounting (included) or can also be directly secured with longer M4 bolts (not included) to the female threaded inserts located in the antenna base



# **Wall Mount**

Pole/Wall Mounting bracket (included)



# **Additional Accessories**

See accessories technical specifications on www.poynting.tech

# **CONTACT POYNTING**

# Poynting Antennas (Pty) Ltd - Head Office

Unit 4, N1 Industrial Park, Landmarks Avenue, Samrand, 0157, South Africa Phone: +27 (0) 12 657 0050

E-mail: info@poynting.tech

International Email: sales-global@poynting.tech

# **Poynting Europe**

Regus Business Center Neue Messe Riem Kronstadter Straße 4 81677 München Germany

E-mail: sales-europe@poynting.tech

Phone: +49 89 7453 9002

# Poynting USA

1804 Owen Court, Suite 104, Mansfield, TX 76063 USA

Phone: +1 817 533-8130 E-mail: sales-us@poynting.tech