# **OMNI-510**



**ANTENNAS** | OMNI-510 SERIES

# ULTRA LOW PROFILE, SMART METER LTE ANTENNA

698 - 960 MHz, 1710 - 2700 MHz, 2 dBi







2 dBi



x Mb/s

°C Fire Resistant



Directional



4G LTE



Machine to

Machine













Omni-directional 4G/LTE antenna

- Backwards compatible with 2G and 3G technologies
- Smart Meter, M2M, IoT antenna
- Ultra-low-profile design
- Weather resistant enclosure (IP 68)

# **Product Overview**

The OMNI-510 antenna is purposefully designed for ultra-low-profile requirements such as Smart Meters. The antenna has an omni-directional radiation pattern, making it suitable for indoor and outdoor applications. The antenna will typically be mounted on the top or side of smart meter boxes. The OMNI-510 antenna is designed with installation simplicity in mind, while covering the popular 4G/LTE frequency bands from 698 to 2700 MHz.

#### **Features**

- Omni-directional antenna
- Wideband covering 4G/LTE bands
- Easy installation, double sided tape or screw-on
- Stylish and robust design
- Weather and dust proof (IP 68)

#### **Application Areas**

- Smart Utilities: Smart Power Metering, Gas & Water Metering
- Smart Buildings: Climate control, access control, security, irrigation
- Digital Signage
- Smart Environmental & Water Systems
- Warehouses & Logistics systems
- Industrial factory automation and M2M systems
- Farming & Agricultural M2M IoT

# Can be used with the following IoT technologies:

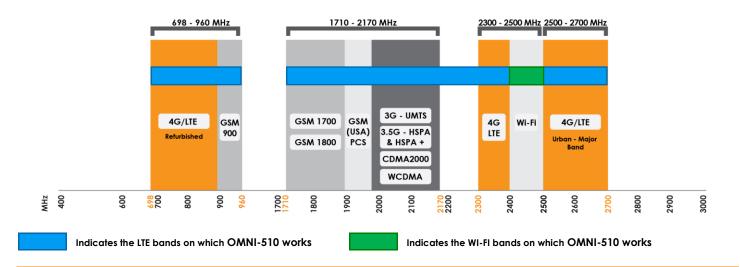
- Zigbee
- Wi-Fi
- **Z-Wave**
- Wi-Fi HaLow
- LoRaWAN
- Cellular Bands (LTE/3G/2G)
- Sigfox
- Bluetooth





# Frequency Bands

The OMNI-510 is an omni-directional antenna that works from  $698 - 960 \text{ MHz} \mid 1710 - 2700 \text{ MHz}$ 



#### **Antenna Overview**

Ports SISO / MIMO Frequency Bands	
	1
Frequency Bands	SISO
	698 – 960 MHz
	1710 - 2700 MHz
Polarisation	Linear Horizontal / Vertical
Peak Gain	2 dBi
Coax Cable Type	RTK-031
Coax Cable Length	1m
Connector Type	SMA (M)

<sup>\*</sup>The coax cable & connector are factory mounted to the antenna



**Electrical Specifications** 

698 – 960 MHz Frequency bands:

1710 - 2700 MHz

Gain (max): 1.8 dBi @ 698-960 MHz

2 dBi @ 1710-2700 MHz

VSWR: < 2.5:1 over 85% of the band

Feed power handling: 10 W

Input impedance: 50 Ohm (nominal)

Polarisation: Linear Horizontal / Vertical

0.43 dB/m @ 600 MHz Coax cable loss:

0.56 dB/m @ 900 MHz

0.785 dB/m @ 1800 MHz 0.91 dB/m @ 2400 MHz

DC short: Yes

**Product Box Contents** 

A-OMNI-0510-V1-02 Antenna:

Mounting bracket: N/A

**Ordering Information** 

Commercial name: OMNI-510

Order product code: A-OMNI-0510-V1-02

EAN number: 6009880915699 **Mechanical Specifications** 

**Product dimensions** 135mm x 20mm x 10mm

Packaged dimensions: 200 mm x 180 mm x 15mm

Weiaht: 0.046 ka

Packaged weight: 0.052 kg

TPE (Thermoplastic Elastomer) Radome material:

Radome colour: Pantone Black 6C

**Mounting Type:** Adhesive backing or

2 x Ø3 holes for Screw mount

**Environmental Specifications, Certification & Approvals** 

Wind Survival:  $\leq 160 \text{ km/h}$ 

Temperature Range (Operating): -40°C to +70°C

**Environmental Conditions:** Outdoor/Indoor

Water ingress protection ratio/standard: IP 68

(Excluding connector)

Salt Spray: MIL-STD 810F/ASTM B117

Operating Relative Humidity: Up to 98%

5% to 95% - non-condensing Storage Humidity:

**Storage Temperature:** -40°C to +70°C

**Enclosure Flammability Rating:** UL 94-HB

Impact resistance: IK 10

**Product Safety &** Complies with CE and RoHS standards **Environmental:** 







#### **Antenna Performance Plots**

# 

1500

# Voltage Standing Wave Ratio (VSWR)

1000

VSWR is a measure of how efficiently radio-frequency power is transmitted from a power source, through a transmission line, into a load. In an ideal system, 100% of the energy is transmitted which corresponds to a VSWR of 1:1.

Frequency (MHz)

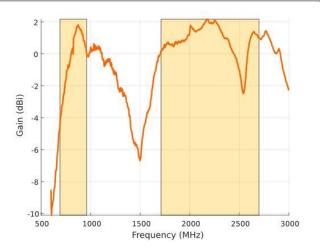
2000

2500

3000

The OMNI-510 delivers superior performance across all bands with a VSWR of 2.5:1 or better across 85% of the bands.

# GAIN (EXCLUDING CABLE LOSS)



# Gain\* in dBi

2 dBi is the peak gain across all bands from 698 – 2700 MHz

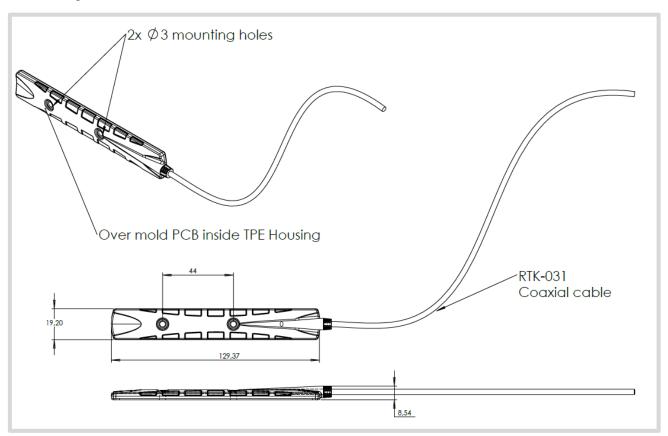
Gain @ 698 – 960 MHz: 1.8 dBi

Gain @ 1710 - 2700 MHz: 2 dBi

\*Antenna gain measured with polarisation aligned standard antenna

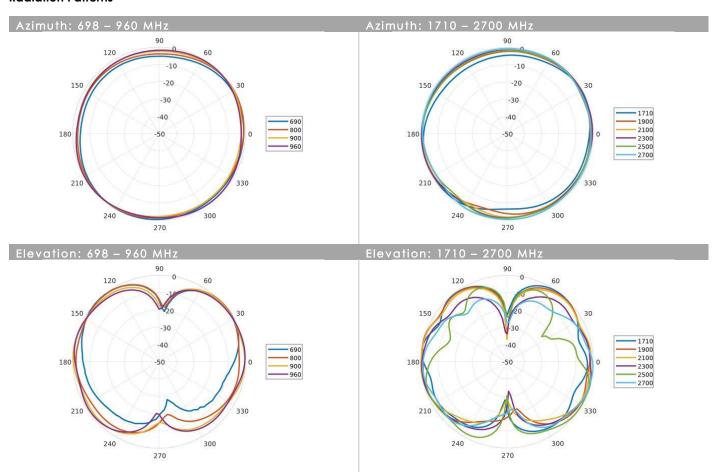
#### **Technical Drawings**

500





# **Radiation Patterns**





# **Mounting Options**



#### **Surface Mount**

Adhesive backing with 2 x Ø3 holes for Screw mount



# **Additional Accessories**

For more information, visit www.poynting.tech

# **Contact Poynting**

Poynting Antennas (Pty) Ltd - Head Office Unit 4, N1 Industrial Park Landmarks Avenue, Samrand, 0157 South Africa

**Phone:** +27 (0) 12 657 0050 **E-mail:** sales@poynting.co.za

# **Poynting Europe**

Regus Business Center Neue Messe Riem Kronstadter Straße 4 81677 München Germany

**Phone:** +49 89 208026538

**E-mail:** sales-europe@poynting.tech